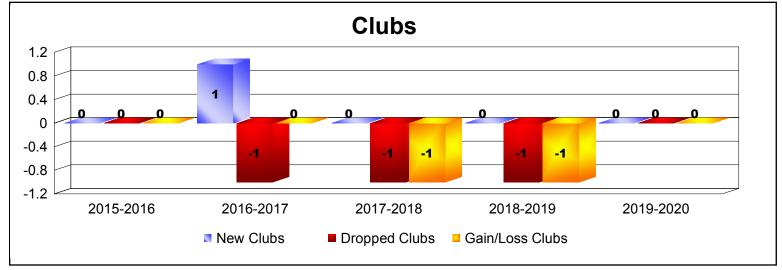
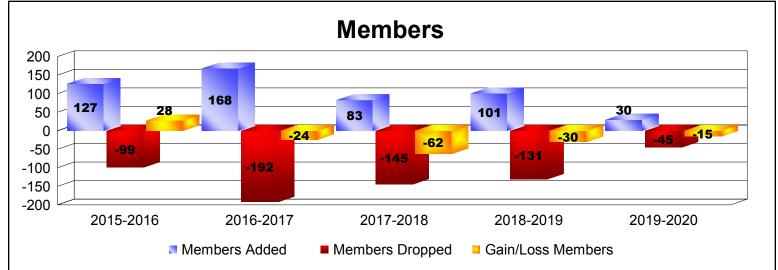
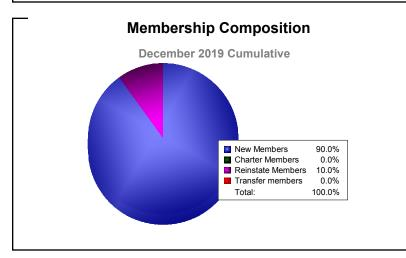
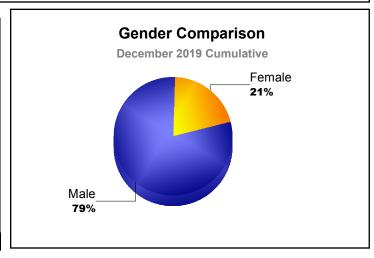
District 13 OH1 As of December 2019 Cumulative

Year	New Clubs	Dropped Clubs	Gain/ Loss Clubs	New Members	Charter Members	Reinstate Members	Transfer Members	Total Member Added	Total Members Dropped	Gain/ Loss Members
2015-2016	0	0	0	111	1	5	10	127	-99	28
2016-2017	1	-1	0	136	27	3	2	168	-192	-24
2017-2018	0	-1	-1	80	0	0	3	83	-145	-62
2018-2019	0	-1	-1	96	0	2	3	101	-131	-30
2019-2020	0	0	0	27	0	3	0	30	-45	-15
Average	0	-1	0	90	6	3	4	102	-122	-21









MBR0065 Page 1 of 1 1/6/2020 4:34:42AM